



Turn-mill center for flexible complete machining



## A new dimension in milling and turning

With the R series, INDEX is setting the standard for a new generation of turning/milling centers. Two motorized milling spindles perform machining in two independent sub-systems, including 5-axis machining. Both heavy-duty roughing operations and highly accurate fine-turning operations can be performed simultaneously on the main spindle and

counter spindle. This parallel use increases productivity significantly compared to conventional designs. New design solutions for optimum stiffness, thermal and dynamic stability, and vibration damping also provide for maximum machining quality.



Two milling spindles are used simultaneously and independently



#### Complete machining

- Separate subsystems for upper and lower motorized milling spindles, allowing full rear end machining or parallel machining
- Simultaneous 5-axis machining on both spindles possible
- Generous tool memory for high flexibility
- Tool strips with a total of 12 stationary tools permanently in the working area

#### Speed

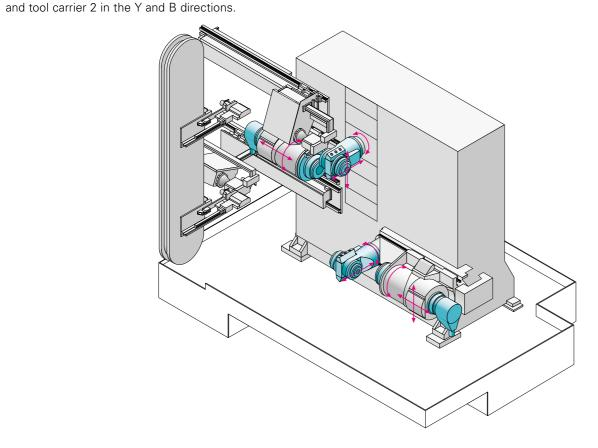
- Parallel machining with 2 milling spindles
- High accelerations and rapid traverse rates
- Typical chip-to-chip time of only 4 seconds for automatic tool changing
- Short traversing distances in a very easy-to-access and easy-to-view working area
- Powerful motorized milling spindles for high cutting efficiency

## Solid construction with impressive kinematics

Due to intelligent kinematics with an efficient arrangement of axes, a trend-setting machine concept has emerged that also facilitates comprehensive complete machining operations.

The idea: A vertical machine arrangement in which the main spindle moves in the Z direction, the counter spindle in the X and Z directions, tool carrier 1 in the X, Y, and B directions,

The result: A design with two independent sub-systems, exceptional stiffness between moving components and machine bed, as well as impressive dynamic response. Consequently, the workpieces to be machined can be produced highly efficiently and simultaneously on the front and reverse sides.



#### Work spindles

Two identically-rated motorized spindles designed in synchronous technology and with liquid cooling provide for high cutting volumes.

#### Motorized milling spindles

The two motorized milling spindles are also designed in synchronous technology with fluid cooling. High rotational speeds and minimum ramp-up times stand for high-performance machining.

#### s Tool strips

Two holding strips affixed to the side of each milling spindle allow fast access to stationary tools with high precision. The W-type serration minimizes the setup effort for these tools.

#### Workpiece removal

An integrated gantry-type removal unit enables fast handling of workpieces without damage. Finished parts are placed on a conveyor belt and bar remnants in a separate remnant container.

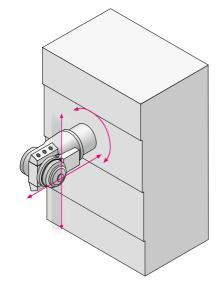
- ø 65 mm
- 5,000 rpm
- 24 kW, 190 Nm (at 40 %)
- Rapid traverse rate 45 m/min
- 11 kW, 18,000 rpm
- Tool carrier, upper:
   X / Y 350 / 160 mm, B 270°
- Tool carrier, lower: Y 160 mm, B 270°
- Rapid traverse rate 45 m/min
- 6 stationary tools on each milling spindle
- Maximum precision for turning operations
- Workpiece/remnant removal possible for main spindle and counter spindle
- Rapid traverse rate 100 m/min



## Circular guide - from the center of the machine bed

#### **INDEX Circular guide**

- High stiffness
- Transmission of force via short lever arms
- High dynamic response
- Best damping and guiding properties




During development of the R series, emphasis was placed on achieving a high degree of stiffness, thermal and dynamic stability, and vibration damping. For this reason, a vertical cast machine bed with a heavily ribbed, enclosed modular design was chosen. The motorized milling spindles are placed in the center of the machine and are operated freely and wearfree in the Y- and B-axes via hydrostatic circular guides. The guide system contributes considerably to the

machine's enormous stiffness. Optimum force transmission is another premise that was implemented consistently. The short lever arms help to keep the system very stable; vibrations are reduced, and the radial run-out is improved. Another benefit includes the high accelerations and rapid traverse rates at which the R200 can be operated. These are made possible through the use of weight-optimized assemblies and through purposefully designed drives.

**Benefits** resulting from the enclosed modular concept and hydrostatic circular guide in the INDEX design

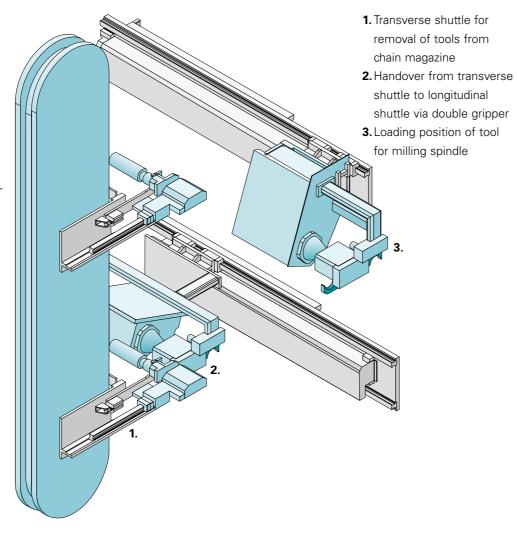
- Better workpiece quality
- Extended tool service life
- Higher rapid traverse rates and accelerations
- Increased machining performance





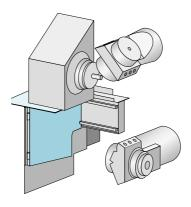
# The magazine – all tools on board

Two separate shuttle units independently supply the two motorized milling spindles with the tools required in each case from the tool magazine. With a maximum of 120 tool pockets, the R200 has a large tool set. Chip-tochip time of 4 seconds contributes to minimizing secondary processing times.



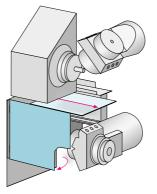
#### At a glance

- 80/120 tool stations (HSK-T40 holder)
- Minimum load cycles; Chip-to-chip time only 4 s
- Simultaneous and independent changes at both milling spindles possible
- High degree of functional reliability due to standard tool magazine with chain design



### Reducing secondary processing time:

While machining is performed This results in higher producon the main spindle, the lower tivity and improves process spindle can load a new tool



(and in reverse), protected from falling chips and coolant. reliability.



### Efficient use of energy

For years, INDEX has viewed the efficient use of energy and resources as a key requirement in its machine development activities. Therefore, today all machines already conform to the principle of reduced energy consumption with simultaneous improvement in environmental compatibility. Design experience, such as measurements on machines in the field, form the basis for meeting or even surpassing requirements regarding energy/resource efficiency sustainably, also in the future.

### Weight reduction:

# Reduction of energy consumption

Simulation programs
enable minimization of
weights of moving assemblies, while simultaneously
optimizing stiffness and
damping of machines.
Assemblies with reduced
weights consume significantly less energy during
braking and acceleration.

#### Increased dynamic response

Standard available motor designs and frame sizes are sufficient for achieving above-average high acceleration, braking, and rapid traverse rates at reduced weights. Smaller motors consume less energy and also exhibit less energy losses.

# Energy recovery/energy shutdown:

#### Energy recovery

Regenerative drives in the turning/milling center transform the motion energy from all braking operations on spindles and axis drives directly into electrical energy and feed it back to the supply network. This reduces energy consumption on a sustainable basis and reduces the heat emission in the proximity of the machine.

#### Energy shutdown

The R series has an automated shut-down function that shuts down all high-consumption units in case of an unscheduled interruption in production according to a freely selectable time (standby mode).

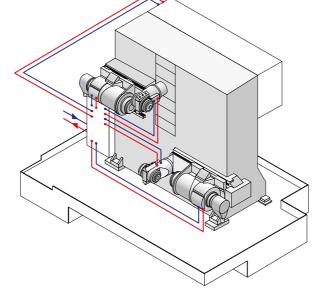
### Minimized friction:

#### Optimum material pairings

Optimized material pairings and surface coatings reduce the coefficient of friction and, thus, the energy consumption of moving components.

#### • Low-friction bearings

The hydrostatic bearings used on the tool carrier quills are practically free of friction. This minimizes friction heat and energy losses; in addition, these bearings are practically wear-free.



# Intelligent use of proven cooling principles:

#### Targeted heat dissipation

All high-loss heat sources of the R series are cooled directly via several fluid circuits using different coolants. In addition to main, counter, and milling spindles, the hydraulics and the control cabinet have a separate cooling circuit. The heat energy released is directly connected to the fluid and routed centrally out of the machine.

#### Economic use of waste heat

The INDEX "cold water interface" allows the heat loss energy stored in the coolant to be removed from a central location and conveyed for another use, if required, e.g., production hall heating, industrial water heating or processing heat for other production steps. The recovery of machine

waste heat facilitates a sustained reduction in energy costs in the company.

#### Climate-neutral dissipation of heat

The cold water interface provides the ability to dissipate heat in a climate-neutral manner, if the machine waste heat stored in the cooling medium cannot be used in otherwise. The necessary cooling unit can be used with the help of the water interface first on the outside of the production hall and secondly also centrally for several machines. This offers a considerable energy savings potential for production hall heating dissipation/climate control or increased efficiency as a result of centralized heat disposal.



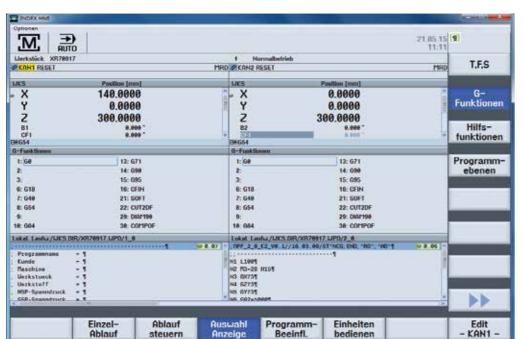
### A control designed according to user's wishes

#### Reliable handling

The INDEX C200-4D sl control is based on the fieldproven SIEMENS SINUMERIK S840D Solution Line, paired with drives from the

SIEMENS SINAMICS series. INDEX enhanced this fieldproven C200-4D sl control with additional user-friendly functions. These specially designed machine and

machining cycles make even the most complex machining operations available with ease. They support high-efficiency multi-axis milling and turning operations and provide maximum functional reliability. The result is a control that is designed to meet the machine operator's needs.



#### Simple tool selection

The programmer decides which new tool is to be provided and when - separately and independently for both tool carriers. Simultaneous tool change is also possible. The tool pool in the magazine can be used by both tool carriers without restriction.





#### Easy to program

A large number of powerful user cycles ensure:

- Simple and fast programming
- Field-oriented applications
- Tested and reliable operation of functions
- Maximum flexibility
- Short machining times and optimum machine utilization

#### **Optimum support**

The software products of the INDEX VirtualLine, such as the CNC Programming Studio, provide optimum support for programming and operation.

#### Superior optimization

In conjunction with the process simulation of the the Virtual Machine, machining programs can be created, checked, and optimized on the computer.

#### **Economical production**

Numerous additional control functions support user requirements during manufacturing and, thus, provide for efficient and economical production:

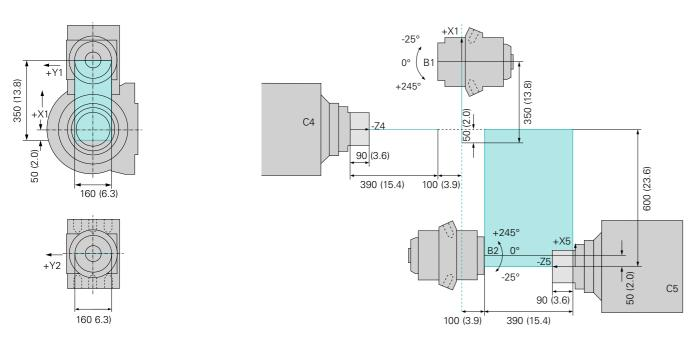
- Direct access to wear offsets
- Adapter transformation for all tool stations
- Start requirements for initial state before a restart
- Plain-text error display

- Online access to diagnostics manual via the control
- Multi-channel block search for interruption or destination
- Tool break monitoring (option)

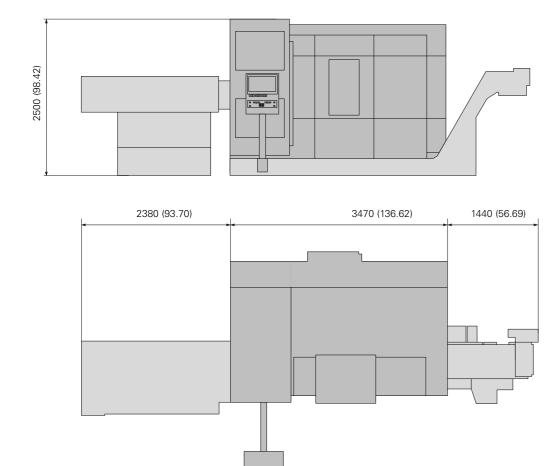


### Working area

Dimensions



#### R200 with SBL bar loading magazine



# **Technical data**

Main spindle, counter spindle	Unit	Value
Bar capacity	mm (inch)	65 (2.6)
Spindle diameter in front bearing	mm (inch)	110 (4.3)
Spindle nose ISO 702/1	Size	D140
Chuck diameter	mm (inch)	175 (6.9)
Speed	rpm	5000
Power at 100% / 40%	kW (hp)	20 / 24 (26.8 / 32.2)
Torque at 100% / 40%	Nm (ft lbn)	135 / 190 (99.6 / 140.1)
C-axis resolution	Degrees	0.001
Feed drive of main spindle	mm (inch)	20 (0.0)
Minimum distance for collet		20 (0.8)
Slide travel of Z-axis	mm (inch)	390 (15.4)
Rapid traverse rate	m (inch)/min	45 (1771.7)
Resolution	μ	0.02
Feed force	N	4000
Feed drive of counter spindle		
Minimum distance for collet	mm (inch)	20 (0.8)
Slide travel of Z-axis		
Slide travel of X-axis	mm (inch)	390 (15.4) 600 (23.6)
	mm (inch)	600 (23.6)
Rapid traverse rate X, Z	m (inch)/min	45 (1771.7)
Resolution X, Z	μ	0.02
Feed force X, Z	N	4000
Tool carrier 1		
Quill diameter	mm (inch)	190 (7.5)
Slide travel X	mm (inch)	350 (13.8) (50 [2.0] below spindle center)
Slide travel Y	mm (inch)	± 80 (3.2)
B-axis angle of rotation	Degrees	270
Brake holding torque B-axis	Nm (ft lbn)	2000 (1475.1)
Tool carrier 2		
Quill diameter	mm (inch)	190 (7.5)
Slide travel Y	mm (inch)	± 80 (3.2)
B-axis angle of rotation	Degrees	270
Brake holding torque B-axis	Nm (ft lbn)	2000 (1475.1)
Motorized milling spindle		
Tooling system DIN 69893		HSK-T40
Holding force of clamping assembly	N	approx. 10000
Maximum speed	rpm	18000
Power at 100%	kW (hp)	11 (14.8)
Torque at 100% / 25%	Nm (ft lbn)	19 / 30 (14.0 / 22.1)
Brake holding torque	Nm (ft lbn)	approx. 200 (147.5)
	INITI (IL IDII)	
Fixed tool stations on tool strips		6 x VDI25
Tool magazine		
Max. tool diameter / length	mm (inch)	50 (2.0) (80* [3.9) / 180 (7.1)
Max. tool weight	kg (lbs)	2 (4.4)
Chain spacing	mm (inch)	53 (2.1)
Number of tools	,	80 (120)
* Adjacent magazine stations must remain free		30 (120)
Aujuvont mayazme stations must remain fiee		
Gantry-type removal unit		
Slide travel (Z-axis)	mm (inch)	1365 (53.8)
Rapid traverse rate	m (inch)/min	100 (3937)
Max. workpiece diameter / length	mm	65 / 200 (2.6 / 7.9)
Max. workpiece weight	kg (lbs)	5 (11)
Bar loading magazine SBL 3200		
Max./min. bar length	mm (inch)	3200 / 1500 (126.0 / 59.1)
Max./min. bar diameter	mm (inch)	65 / 20 (2.6 / 0.8)
Bar feed force, velocity	N, m (inch)/min	1400 / 35 (1378)
Hydraulic tank capacity / max. pressure	ltr. (gal)/ bar	200 / 80 (52.9 / 1160.3)
Weight	kg (lbs)	approx. 1500 (3306.9)
Weights and connecting values with max. config	uration	
		approx. 11000 (24250.4)
Weight	kg (lbs)	
	kg (lbs)	
Weight Connecting values	kg (lbs)	79 kW, 94 kVA, 135 A, 400 V, 50/60 Hz

14 15

BRAZIL | Sorocaba INDEXTornos Automaticos Ind. e Com. Ltda. Rua Joaquim Machado 250 18087-280 Sorocaba - SP Phone +55 15 2102 6017 info@index-traub.com.br www.index-traub.com.br

CHINA | Shanghai INDEX Trading (Shanghai) Co., Ltd. No. 526, Fute East 3rd Road Shanghai 200131 Phone +86 21 54176637 info@index-traub.cn www.index-traub.cn

CHINA | Taicang INDEX Machine Tools (Taicang) Co., Ltd. 1-1 Fada Road, Building no. 4 Ban Qiao, Cheng Xiang Town 215413 Taicang, Jiangsu Tel.: +86 512 5372 2939 info@index-traub.cn www.index-traub.cn

DENMARK | Langeskov INDEXTRAUB Danmark Havretoften 1 5550 Langeskov Phone +45 30681790 info@index-traub.dk www.index-traub.dk

GERMANY | Esslingen INDEX-Werke GmbH & Co. KG Hahn & Tessky Plochinger Strasse 92 73730 Esslingen Tel. +49 711 3191-0 info@index-werke.de www.index-werke.de

GERMANY | Deizisau INDEX-Werke GmbH & Co. KG Hahn & Tessky Plochinger Strasse 44 73779 Deizisau Tel. +49 711 3191-0 info@index-werke.de www.index-werke.de

GERMANY | Reichenbach INDEX-Werke GmbH & Co. KG Hahn & Tessky Hauffstrasse 4 73262 Reichenbach Tel. +49 7153 502-0 info@index-werke.de

FINLAND | Helsinki INDEXTRAUB Finland Hernepellontie 27 00710 Helsinki Phone +358 10 843 2001 info@index-traub.fi www.index-traub.fi FRANCE | Paris INDEX France S.à.r.I 12 Avenue d'Ouessant / Bâtiment I 91140 Villebon-sur-Yvette Phone +33 1 69 18 76 76 info@index-france.fr www.index-france.fr

FRANCE | Bonneville INDEX France S.à.r.I 399, Av. de La Roche Parnale 74130 Bonneville Cedex Phone +33 4 50 25 65 34 info@index-france.fr www.index-france.fr

NORWAY | Oslo INDEXTRAUB Norge AB Liadammen 23 1684 Vesterøy Phone +47 93080550 info@index-traub.se www.index-traub.no

RUSSIA | Toglyatti INDEX RUS Lesnaya Street 66 445011 Toglyatti Phone +7 848 269 16 00 info@index-rus.ru ru.index-traub.com

SWEDEN | Stockholm INDEXTRAUB Nordic AB Fagerstagatan 2 16308 Spånga Phone +46 8 505 979 00 info@index-traub.se www.index-traub.se

SWITZERLAND | St-Blaise INDEX Werkzeugmaschinen (Schweiz) AG Av. des Pâquiers 1 2072 St-Blaise Tel. +41 32 756 96 10 info@index-traub.ch www.index-traub.ch

SLOVAKIA | Malacky INDEX Slovakia s.r.o. Vinohrádok 5359 901 01 Malacky Phone +421 34 286 1000 info@index-traub.sk www.index-traub.sk

U.S.A. | Noblesville INDEX Corporation 14700 North Pointe Boulevard Noblesville, IN 46060 Phone +1 317 770 6300 info@index-usa.com www.index-usa.com

ex-usa.com
ex-usa.com

INDEX-Werke GmbH & Co. KG Hahn & Tessky

Technical changes reserved

Printed in Germany

EN - 3028 - 03.22 - TD

Plochinger Strasse 92 73730 Esslingen

Phone +49 711 3191-0 Fax +49 711 3191-587 info@index-werke.de www.index-werke.de

Visit us on our social media channels:











